FEATURES

 \square Range Up to 2,8 m

<u>}</u>} Heating type

Heating capacity E electrical 2 stages E: 3,8 - 11,3 kW P: 10,8- 20,6 kW P water A no heating

Casing

Galvanised steel

remote control Inlet grille

Hexagonal perforated

000

1m to 2m

Airflow / Length

1700 - 3700 m³/h

Outlet lamellas Anodised aluminium Airfoil type

 \bigcirc

Fan

Tangential with

Plug&Play with

manual regulator and

2 speeds

(;;;) (;;;) Control

external rotor motor

APPLICATIONS

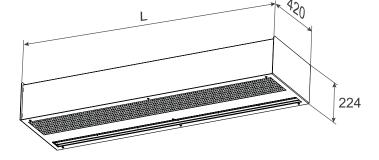
TOP air curtain has been created to blend in with style and exclusivity by offering multiple customisation options. It is designed to be installed in all types of establishments with a modern interior design and characterised by industrial style details.

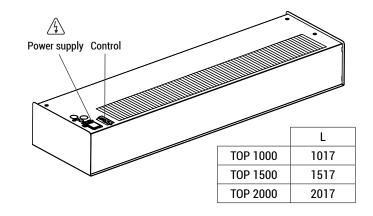




Shops

Restaurants







Offices



Building entrances



www.airtecnics.com







Decorative air curtain in industrial style design for commercial entrances



TOP DECORATION WITH INDUSTRIAL STYLE

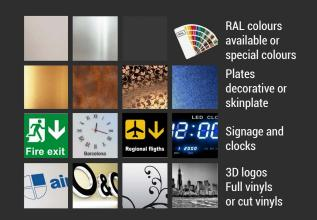
MODERN AND DARING

Airtècnics presents a new concept of recessed air curtain designed to be installed in a totally visible way.

The industrial or urban style was born in the second half of the 20th century in New York and is based on the typical architecture of industrial buildings. It is a current decoration trend in which high ceilings, metallic elements and visible installations predominate.

TOP is an air curtain with straight lines and rounded contours with an embellishing cover that can be customised. This one includes the suction and discharge grille in a single piece.

It is ideal for seamless integration into premises and buildings, while effectively and efficiently protecting doors up to 2.8m high.



Integrate and personalise the TOP curtain with infinite combinations.



The front housing is designed to include graphics, logos, illuminated signs, signage, clocks or any other decorative element desired by the customer. Available in any colour from the RAL chart or in stainless steel.

Two-colour design, grey RAL9006 housing and white RAL9016 cover as standard.



The decorative integral cover is available in different colours to blend in with the surrounding decoration. Stainless steel as an option.

